
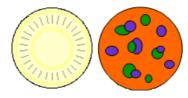
## Paper Maracas



## Materials:

- One or two paper plates
- Dried beans, rice or popcorn
- Stapler
- Paint, pencils or crayons
- Optional: crepe-paper streamers

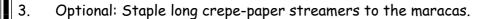
## **Procedure:**



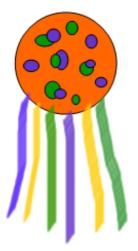
1. Decorate the paper plate/s with crayons, pencils or paint. (You can use a single plate for each maraca by folding a paper plate in / half.)



2. Put a handful or two of dried beans, rice or popcorn in a paper plate. Staple second paper plate securely on top of it. (If using just one plate add the beans, then staple the rim to itself.)









■ SCHOLASTIC