
## Paper Plate Craft—Fish


## Materials:

- Paper plate
- Scissors
- Glue (or tape or a stapler)
- Googly eye (optional)
- Crayons, paint or markers


## **Procedure:**

1. Cut a wedge out of a paper plate. The wedge will be the fish's tail; the gap that is left will be the fish's mouth.

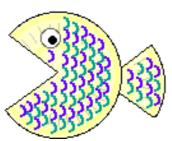




2. Glue (or tape or staple) the tail to the end of the fish. Glue a googly eye on the fish or simply draw an eye.



3. Colour in the fish, drawing scales, lips, and so on.



■ SCHOLASTIC